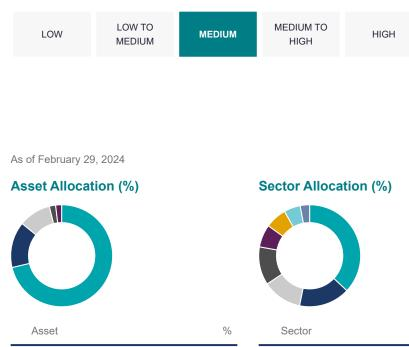
Q Equitable

Canadian Stock Fund

Fund Overview

The objective of the segregated fund is to invest in units of the MFS Canadian Equity Plus Fund or a substantially similar fund. The underlying fund objective is to seek capital appreciation by focusing investment in Canadian companies that offer either good relative value or strong earnings growth, in combination with financial strength and a sustainable business model.

Risk Rating



Canadian Equity	71.3
 US Equity 	14.6
International Equity	10.2
Cash and Equivalents	2.0
Income Trust Units	1.9

 Sector	70
Financial Services	37.0
Technology	16.2
Energy	12.5
Industrial Services	12.1
Consumer Services	7.2
Basic Materials	6.8
Industrial Goods	5.2
Consumer Goods	3.0

Product Availabilty

Pivotal Solutions and Personal Investment Portfolio

Date of Inception:

June 1992

Net Asset Value per Unit:

\$55.52 (04/25/2024) Change: -\$0.17 (-0.31%)

Estimated Management Expense Ratio (MER)[†]:

2.93%

Geographic Allocation (%)

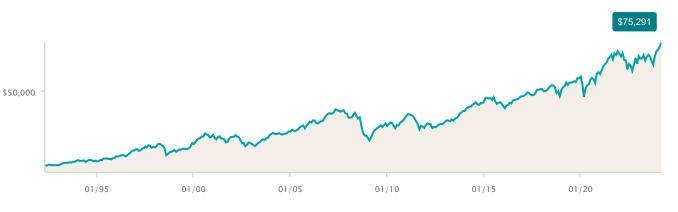


0/_

	Region	%
	North America	88.2
	Europe	7.4
	Asia	2.7
	Latin America	1.0
	Other	0.7
•		

Growth of \$10,000

As of March 31, 2024



() Equitable

Canadian Stock Fund

Top 10 Holdings (%)

As of February 29, 2024

As of March 31, 2024

As of March 31, 2024

Royal Bank of Canada	5.85
Toronto-Dominion Bank	4.85
Canadian Natural Resources Ltd	4.12
Canadian Pacific Kansas City Ltd	3.40
Suncor Energy Inc	3.13
Constellation Software Inc	3.11
Shopify Inc CI A	3.11
Bank of Montreal	3.00
Enbridge Inc	2.77
Brookfield Corp CI A	2.37

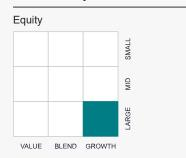
Fund Category

Canadian Focused Equity

Portfolio Manager

MFS Investment Management Canada Limited

Investment Style



Calendar Return (%)

	Period	2023	2022	2021	2020	2019	2018	2017	2016	2015	2014
	Fund	10.42	-9.47	18.66	5.77	20.27	-7.21	8.14	8.92	-0.42	10.57
G	Quartile	3	3	4	2	2	2	2	3	2	2

Compound Return (%)

Period	1 mth	3 mths	6 mths	1 yr	3 yr	5 yr	10 yr
Fund	2.92	6.54	15.21	12.72	6.48	7.64	6.33
Quartile	2	3	2	3	3	3	2

Fund Information

Description	DSC	Heaped NL	Level NL
Pivotal Solutions	EQU503	EQU203	EQU303
Personal Investment Portfolio	EQU103	-	-

🛞 Sustainable Investments include investments that intend to apply one or more ESG (Environmental, Social and Governance) principles in their investment strategy.

* indicates simulated returns given that the Equitable Life segregated fund was not available for these periods. Simulated returns reflect the past investment performance of the underlying fund, with estimated adjustments made for applicable Management Expense Ratios (MER) and HST. Simulated returns are not a guarantee of future performance of the underlying fund or the Equitable Life segregated fund.

⁺ Management Expense Ratios (MERs) are based on figures as of January 1st of the current year and are unaudited. MERs may vary at any time. The MER is the combination of the management fee, insurance fee, operating expenses, HST, and any other applicable sales tax for the fund and for the underlying fund.

All returns are calculated after taking expenses, management and administration fees into account. ANY AMOUNT THAT IS ALLOCATED TO A SEGREGATED FUND IS INVESTED AT THE RISK OF THE OWNER AND MAY INCREASE OR DECREASE IN VALUE. Segregated fund values change frequently, and past performance does not guarantee future results.

Pivotal Select, Together Protecting Today - Preparing Tomorrow, Equitable Life, and Equitable Life of Canada are trademarks of The Equitable Life Insurance Company of Canada.

This information is being provided to you for general information purposes only. Equitable Life of Canada and its representatives have no control over the function or design of the software which has assembled these reports and they may not contain accurate or current unit values.